



bKIT *Bifidobacterium lactis* Bl04

Real-Time PCR assay

Hyris Ltd

Hyris Headquarters

Lower Ground Floor, One George Yard, EC3V 9DF, London UK Phone: +44.2036082968

Phone: +44.2036082968 Mail: office@hyris.net

Hyris Research Center

Corso Garibaldi, 60 20121 Milano, Italy

Phone: +39.02.82951302 Mail: administrator@hyris.net

Hyris Asia Pac

38 Ang Mo Kio Industrial Park 2 #02-07A 569511 Singapore Phone: +65.8160.7207

Phone: +65.8160.7207 Mail: office@hyris.net

www.hyris.net



Hyris Headquarters

Lower Ground Floor, One George Yard, EC3V 9DF, London UK

Phone: +44.2036082968 Mail: office@hyris.net

Hyris Research Cente

Corso Garibaldi, 60 20121 Milano, Italy

Phone: +39.02.82951302 Mail: administrator@hyris.net

Hyris Asia Pac

38 Ang Mo Kio Industrial Park 2 #02-07A

569511 Singapore Phone: +65.8160.7207

Mail: office@hyris.net

www.hyris.net

WARNING AND PRECAUTIONS

Please check Kits integrity before use. Use of deteriorated Kits may cause lack of results and/or equivocal results. Do not mix the components of kits with different batch number. Do not interchange reagents with other kits, or components from different lots. Do not use reagents after their expiration date. This kit is designed to be used by personnel trained to follow correct molecular biology precautions.

WARRANTY AND RESPONSIBILITIES

Hyris Ltd guarantees the buyer exclusively concerning the quality of reagents and of the components used to produce the Kits. Any product not fulfilling the specifications included in the product sheet will be replaced this warranty limits our responsibility to the replacement of the product. No other warranties of of any kind, express or implied, including, without limitation, implicit warranties of commercialisation ability or adequacy for a given purpose, are provided by Hyris Ltd. Hyris Ltd is not responsible and cannot anyway be considered exponsible or jointly responsible for possible direct and indirect damages resulting from the responsible or of the Kits by the user. The user consciously and under his/her own responsibilities decides for the utilization of the Kits and uses it the way he/she considers most suitable in order to reach his/her considers most suitable in order to reven his/her own responsible for any direct, indirect, consequential or incidental damage resulting of the use any product. Some of the applications which may be performed with this product may be covered by applicable patents in certain countries. The purchase of this product does not include or provide a license to perform patented applications. Users may be required to obtain a license depen

enzyme, DNA binding components and fluorochromes/quencher, often registered as trademark by companies. TaqMan* is a trademark of Roche Molecular Systems, Inc. FAM**, HEX** and ROX** are a trademark of Thermo Fisher Scientific or its subsidiaries. SYR is a registered trademark of Molecular Probes, Inc. (Thermo Fisher Scientific). MGB probes are a trademark of Elitech group. The Kits have been internally tested by our quality control. Any responsibility is waived if the warranty of quality control does not refer to the specific Kits. The user is personally responsible for data that he/she will obtain and/or he/she will supply to third parties using these kits. Once the sealed package is opened the user accepts oil the conditions without fail; if the package is still sealed the kit can be returned and the user can be refunded. Kits components are intended, developed, designed, and sold for Research Purpose Only. Product claims are subject to change. Therefore, please refer to our website (www.hyris.net) for the most up-to-date information on Hyris Ltd products.

Introduction

Current *Bifidobacterium* classification trace back to 1924, when Orla-Jensen (¹) suggested its separation from the genus *Lactobacillus*. Later, in 1963, Reuter (²) started the characterization of the genus based on biochemical characteristics. In 1997, using a selection procedure based on the ability to grow under oxidative stress conditions, Meile *et al.* (³) isolated the species *Bifidobacterium lactis*. Nowadays, many efforts focus on the correlation between taxonomic classification with traditional procedures and DNA molecular methods. Consistently with this trend, traditional culture approaches are increasingly assisted by DNA molecular methods (⁴). Among these, Real-Time PCR emerged for its sensitivity, rapidity, reliability, specificity and repeatability making it a well-established method for the detection, quantification, and typing of different microbial agents in the areas of clinical and veterinary diagnostics and food safety (⁵).

- (1) ORLA-JENSEN (S.): Classification des bactéries lactiques. Lait, 1924, 4, 468-474.
- (2) REUTER (G.): Vergleichenden Untersuchung über die Bifidus-Flora im Sauglings und Erwachsenenstuhl. Zentralblatt für Bakteriologie, Parasitenkunde, Infektionskrankheiten und Hygiene. Abteilung I, 1963, 191, 486-507.
- (3) MEILE (L.), LUDWIG (W.), RUEGER (U.), GUT (C.), KAUFMANN (P.), DASEN (G.), WENGER (S.) and TEUBER (M.) Bifidobacterium lactis sp. nov., a moderately oxygen tolerant species isolated from fermented milk. Syst. Appl. Microbiol., 1997, 20, 57-64.
- (4) Mianzhi Y, Shah NP. Contemporary nucleic acid-based molecular techniques for detection, identification, and characterization of Bifidobacterium. Crit Rev Food Sci Nutr. 2017 Mar 24;57(5):987-1016. doi: 10.1080/10408398.2015.1023761. Review.PubMed PMID: 26565761.
- (5) Kralik P, Ricchi M. A Basic Guide to Real Time PCR in Microbial Diagnostics: Definitions, Parameters, and Everything. Front Microbiol. 2017 Feb 2;8:108. doi: 10.3389/fmicb.2017.00108. eCollection 2017. Review. PubMed PMID: 28210243; PubMed Central PMCID: PMC5288344.

Principle

Hydrolysis probe Real-Time PCR (qPCR) assay for the detection of *Bifidobacterium lactis* Bl04. The product is intended for research purpose only.

NHPRA validation

In the validation trials performed by NHPRA (Natural Health Product Research Alliance) the following strains were tested: *Bifidobacterium lactis* BIO4, *Bifidobacterium lactis* BIO7, *Bifidobacterium lactis* BHO19, *Bifidobacterium lactis* B420, *Bifidobacterium bifidum* Bb-O6. Moreover, assay performances were assessed in mixtures containing the DNA of the strains listed above. All DNA solutions tested were normalized to the concentration of 1 ng/µL before use. All target and non-target DNA sample solutions were successfully classified. For more details, contact us at support@hyris.net.

bKIT Bifidobacterium lactis BI04 packaging

Part Number: bKTPR-BLBL04.01 -50	
qPCR Master Mix (1 tube, blue cap)	50 tests
Positive Control (1 tube, green cap)	10 tests
Negative Control (1 tube, red cap)	10 tests
Part Number: bKTPR-BLBL04.01 -100	
qPCR Master Mix (2 tubes, blue cap)	2 x 50 tests
Positive Control (1 tube, green cap)	20 tests
Negative Control (1 tube, red cap)	20 tests

Storage

-20°C. Avoid prolonged exposure to light and repeated freeze and thaw cycles.

Shelf life

If the bKIT is correctly stored, at constant-temperature freezer, its performance is guaranteed until the shelf life indicated on the tubes.



Hyris Headquarters

Lower Ground Floor, One George Yard, EC3V 9DF, London UK

Phone: +44.2036082968 Mail: office@hyris.net

Hyris Research Center

Corso Garibaldi, 60 20121 Milano, Italy

Phone: +39.02.82951302 Mail: administrator@hyris.net

Hyris Asia Pac

38 Ang Mo Kio Industrial Park 2 #02-07A

569511 Singapore

Phone: +65.8160.7207 Mail: office@hyris.net

www.hyris.net

WARNING AND PRECAUTIONS

Please check Kits integrity before use. Use of deteriorated Kits may cause lack of results and/or equivocal results. Do not mix the components of kits with different batch number. Do not interchange reagents with other kits, or components from different lots. Do not use reagents after their expiration date. This kit is designed to be used by personnel trained to follow correct molecular biology precautions.

WARRANTY AND RESPONSIBILITIES

Hyris Ltd guarantees the buyer exclusively concerning the quality of reagents and of the components used to produce the Kits. Any product not fulfilling the specifications included in the product sheet will be replaced this warranty limits our responsibility to the replacement of the product. No other warranties of of any kind, express or implied, including, without limitation, implicit warranties of commercialisation ability or adequacy for a given purpose, are provided by Hyris Ltd. Hyris Ltd is not responsible and cannot anyway be considered exponsible or jointly responsible for possible direct and indirect damages resulting from the responsible or jointly responsible for possible direct and indirect damages resulting from the exponsibilities decides for the utilization purposes of the Kits and uses it the way he/she considers most suitable in order to reach his/her considers most suitable in order to reven his/her considers most

The Kits may require the use of Taq Polymerase enzyme, DNA binding components and fluorochromes/quencher, often registered as trademark by companies. TaqMan® is a trademark of Roche Molecular Systems, Inc. FAM™, HEX™ and ROX™ are a trademark of Thermo Fisher Scientific or its subsidiaries. SYBR is a registered trademark of Molecular Probes, Inc. (Thermo Fisher Scientific). MGB probes are a trademark of Elitech group. The Kits have been internally tested by our quality control. Any responsibility is waived if the warranty of quality control does not refer to the specific Kits. The user is personally responsible for data that he/she will sorbin and/or he/she will supply to third parties using these kits. Once the sealed package is opened the user accepts oil the conditions without fail; if the package is still sealed the kit can be returned and the user can be refunded. Kits components are intended, developed, designed, and sold for Research Purpose Only, Product claims are subject to change. Therefore, please refer to our website (www.hyris.net) for the most up-to-date information on Hyris Ltd products.

Additional material/reagents required

- DNA extraction tools and reagents.
- Nuclease-free water.
- Gloves.
- Pipettes.
- bCUBE® instrument or other Real-Time PCR instrument (*) with filters calibrated for FAM.
- bCUBE® sample loading cartridge or, if using other Real-Time PCR instrument, samples loading support according to the instrument specifications.
- (*) This assay was especially developed to be used in association with the bCUBE® instrument, available from Hyris Ltd, but can be used also with any other compatible thermal cycler.

DNA extraction

In the validation trials performed by NHPRA the DNA was extracted using NucleoSpin® Food (MACHEREY-NAGEL) and normalized to the concentration of 1 ng/ μ L. For more details, contact us at support@hyris.net.

Reaction set-up

- a. Thaw all the bKIT components by placing the tubes on ice.
- b. Gently mix the tubes content by swirling the tubes.
- Spin the tubes to let the content down.
- d. In new tubes, one for each sample, including the Negative Control and the Positive Control of the bKIT, prepare the Reaction Mix as shown in the table below:

Components	Volume
DNA sample (normalized to the concentration of 1 $ng/\mu L$) or Positive Control or Negative Control	1 μL
qPCR Mastermix	19 μL
Total Volume	20 μL

Cartridge set-up

The procedure described is for the bCUBE® cartridge, but, if using a different Real-Time PCR instrument, the same procedure can be adopted for other loading sample supports with minor modifications.

1. Samples set-up

Samples of the following types must be prepared to be loaded on the cartridge: Positive Control for *Bifidobacterium lactis* BI04.

Negative Control for Bifidobacterium lactis BI04.

Sample(s) to be tested.

2. Cartridge Loading

- a. Load the sample prepared as described in the previous section.
- b. Carefully seal the cartridge with adhesive film in order to avoid any contamination.
- c. Load the cartridge onto the bCUBE®, then start the run.

Method set-up

Set up the run method using the following conditions, depending on the instrument you use.

1. On the bCUBE®

a. Login on the bAPP.



Hyris Headquarters

Lower Ground Floor, One George Yard, EC3V 9DF, London UK

Phone: +44.2036082968 Mail: office@hyris.net

Hyris Research Center

Corso Garibaldi, 60 20121 Milano, Italy

Phone: +39.02.82951302 Mail: administrator@hyris.net

Hyris Asia Pac

38 Ang Mo Kio Industrial Park 2 #02-07A

569511 Singapore

Phone: +65.8160.7207 Mail: office@hyris.net

www.hyris.net

WARNING AND PRECAUTIONS

Please check Kits integrity before use. Use of deteriorated Kits may cause lack of results and/or equivocal results. Do not mix the components of kits with different batch number. Do not interchange reagents with other kits, or components from different lots. Do not use reagents after their expiration date. This kit is designed to be used by personnel trained to follow correct molecular biology precautions.

WARRANTY AND RESPONSIBILITIES

Hyris Ltd guarantees the buyer exclusively concerning the quality of reagents and of the components used to product the Kits. Any product not fulfilling the specifications included in the product sheet will be replaced. This warranty limits our responsibility to the replacement of the product. No other warrantes of only kind, express or implied, including, without limitation, implicit warranties of commercialisation oblitity or adequacy for a given purpose, are provided by Hyris Ltd. Hyris Ltd is not responsible or fointly responsible for possible direct and indirect damages resulting from the responsible or fointly responsible for possible direct and indirect damages resulting from the utilization of the Kits by the user. The user consciously and under his/her own responsibilities decides for the utilization of purposes of the Kits and uses it the way he/she considers most suitable in order to reach his/her considers most suitable in order to reach his/her considers for any direct, indirect, consequential or incidental damage resulting of the use my product. Some of the applications which may be performed with this product does not include a pilications. Users may be required to obtain a license depending on the country and/or applications. Users may be required to obtain a license depending on the country and/or applications. Whis bridge is commented and the contract and eventures and the polymerase warms. Devented and for applications.

Ine Kits may require the use of Toq Polymerase enzyme, DNA binding components and fluorochromes/quencher, often registered as trademark by companies. TaqMan* is a trademark of Roche Molecular Systems, Inc. FAM**, HEX** and ROX** are a trademark of Thermo Fisher Scientific or its subsidialries. SYBR is a registered trademark of Molecular Probes, Inc. (Thermo Fisher Scientific). MGB probes are a trademark of Elitech group. The Kits have been internally tested by our quality control. Any responsibility is waived if the warranty of quality control does not refer to the specific Kits. The user is personally responsible for data that he/she will supply to third parties using these kits. Once the sealed package is opened the user accepts all the conditions without fail; if the package is still sealed the kit can be returned and the user can be refunded. Kits components are intended, developed, designed, and sold for Research Purpose Only. Product claims are subject to change. Therefore, please refer to our website (www.hyris.net) for the most up-to-date information on Hyris Ltd products.

- b. Set-up "New Analysis" and Select the "Bifidobacterium lactis Bl04 1.x" from the "Global recipes" list.
- c. Specify the "Well types" for each of the loaded sample as follows (Fig. 1):
 "PosCtrl" for the well loaded with Bifidobacterium lactis Bl04 Positive Control.
 "NegCtrl" for the well loaded with Bifidobacterium lactis Bl04 Negative Control.

"Sample" for the wells loaded with samples under analysis.



Fig 1. Cartridge set-up

An example of cartridge set-up on the bAPP for one replicate of a sample to be analyzed is shown.

2. On a compatible Real-Time PCR instrument

Please, contact us for the protocol set-up on the instrument.

Reading the results

1. On the bCUBE®

a. The presence of the target *Bifidobacterium lactis* Bl04 in the **Positive Control** or in the **sample** under analysis will generate an amplification curve **(Fig. 2)**

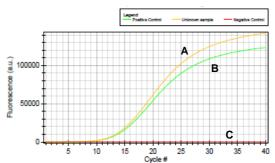
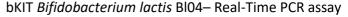


Fig.2. Amplification plot

In the plots, the amplification curve of a *Bifidobacterium lactis* Bl04 containing **sample** (A), the **Positive Control** (B), and the **Negative Control** (C) are shown.

b. At the end of analysis each well will be labelled depending on the "Well type" as described in the table below and samples classification will be shown on the pdf report of the analysis (Fig. 3).

Well type	Possible labels	Label meaning
	OK	The positive control behavior is within the expected range.
Positive Control (PosCtrl)	ко	The positive control behavior isn't within the expected
		range. Please see Troubleshooting section below.





Hyris Headquarters

Lower Ground Floor, One George Yard, EC3V 9DF, London UK

Phone: +44.2036082968 Mail: office@hyris.net

Hyris Research Cente

Corso Garibaldi, 60 20121 Milano, Italy

Phone: +39.02.82951302 Mail: administrator@hyris.net

Hyris Asia Pac

38 Ang Mo Kio Industrial Park 2 #02-07A

569511 Singapore

Phone: +65.8160.7207 Mail: +65.8160.7207 office@hyris.net

www.hyris.net

WARNING AND PRECAUTIONS

Please check Kits integrity before use. Use of deteriorated Kits may cause lack of results and/or equivocal results. Do not mix the components of kits with different batch number. Do not interchange reagents with other kits, or components from different lots. Do not use reagents after their expiration date. This kit is designed to be used by personnel trained to follow correct molecular biology precautions.

WARRANTY AND RESPONSIBILITIES

Hyris Ltd guarantees the buyer exclusively concerning the quality of reagents and of the components used to product the Kits. Any product not fulfilling the specifications included in the product sheet will be replaced. This warranty limits our responsibility to the replacement of the product. No other warrantes, of any kind, express or implied, including, without limitation, implicit warranties of commercialisation oblitity or adequacy for a given purpose, are provided by Hyris Ltd. Hyris Ltd is not responsible or pointly responsible for possible direct and indirect damages resulting from the responsible or jointly responsible for possible direct and indirect damages resulting from the utilization of the Kits by the user. The user consciously and under his/her own responsibilities decides for the utilization of purposes of the Kits and uses it the way he/she considers most suitable in order to reach his/her copids and/or objectives. Hyris Ltd will not be held responsible for any direct, indirect, consequential or incidental damage resulting of the use my product. Some of the applications which may be performed with this product does not include or provide a license depending on the country and/or applications. Users may be required to obtain a cliense depending on the country and/or applications. Whis bridine commencative and evenues.

Ine Kits may require the use of Toq Polymerase enzyme, DNA binding components and fluorochromes/quencher, often registered as trademark by companies. TaqMan* is a trademark of Roche Molecular Systems, Inc. FAM**, HEX** and ROX** are a trademark of Thermo Fisher Scientific or its subsidialries. SYBR is a registered trademark of Molecular Probes, Inc. (Thermo Fisher Scientific). MGB probes are a trademark of Elitech group. The Kits have been internally tested by our quality control. Any responsibility is waived if the warranty of quality control does not refer to the specific Kits. The user is personally responsible for data that he/she will supply to third parties using these kits. Once the sealed package is opened the user accepts all the conditions without fail; if the package is still sealed the kit can be returned and the user can be refunded. Kits components are intended, developed, designed, and sold for Research Purpose Only. Product claims are subject to change. Therefore, please refer to our website (www.hyris.net) for the most up-to-date information on Hyris Ltd products.

Well type	Possible labels	Label meaning
	OK	The negative control behavior is within the expected range.
Negative Control (NegCtrl)	ко	The negative control behavior isn't within the expected
		range. Please see Troubleshooting section below

Well type	Possible labels	Label meaning
	Present	The target DNA sequence, characteristic of <i>Bifidobacterium</i> lactis BI04, is present in the sample**.
Sample	Absent	The target DNA sequence, characteristic of <i>Bifidobacterium lactis</i> Bl04, is absent from the sample** or in amount below the limit of detection of the assay.
	Indeterminate	The test is not conclusive and should be repeated. If the "Indeterminate" classification persists, contact us at support@hyris.net .

(**) The assay has been designed to discriminate DNA polymorphisms between target and non-target sequences; nevertheless, correct label classification applies and can be ensured only with validated processing conditions, including samples and matrixes tested during the validation of the assay.

Results for target Bifidobacterium lactis BI04		
Positive control	(PosCtrl)	ок
Negative control	(NegCtrl)	ок
Unknown sample	(Sample)	Present

Fig.3. Analysis results table

An example of the results table, as reported in the pdf report of the analysis, is shown.

2. On a compatible Real-Time PCR instrument

Please, contact us for results interpretation.

Troubleshooting

1. Results show no amplification, or anomalous amplification curves

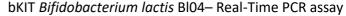
Possible causes	Corrective actions
Evaporation of the sample due to inadequate sealing of the plate/strips	Repeat the test using the appropriate materials and tools to seal correctly the plate/strips
Consumables are not appropriate for the method	Repeat the test using consumables recommended by the supplier of the Real-Time PCR instrument
The quality of nucleic acid extracted is low	Repeat the extraction step. Ensure that the method of extraction has been performed correctly. In any doubt, contact us at support@hyris.net .

2. No amplification curve is observed for the Positive Control

Possible causes	Corrective actions
The Positive Control provided with the assay was not added into the reaction well	Repeat the test adding the Positive Control. If the problem persists, contact us at support@hyris.net .
Some issues with reaction components and/or reaction conditions occurred	Repeat the experiment checking that all step required for the analysis have been performed correctly. If the problem persists, contact us at support@hyris.net .

3. An amplification curve is observed for the Negative Control

Possible causes	Corrective actions
Contamination of the Negative Control or the qPCR Master Mix with target-positive DNA	Repeat the test by applying appropriate quality procedures to prevent contamination. Correctly seal the cartridge or plate/strips.





Hyris Headquarters

Lower Ground Floor, One George Yard, EC3V 9DF, London UK

EC3V 9DF, London UK
Phone: +44.2036082968
Mail: office@hyris.net

Hyris Research Cente

Corso Garibaldi, 60 20121 Milano, Italy

Phone: +39.02.82951302 Mail: administrator@hyris.net

Hyris Asia Pac

38 Ang Mo Kio Industrial Park 2 #02-07A

569511 Singapore

Phone: +65.8160.7207 Mail: office@hyris.net

www.hyris.net

WARNING AND PRECAUTIONS

Please check Kits integrity before use. Use of deteriorated Kits may cause lack of results and/or equivocal results. Do not mix the components of kits with different batch number. Do not interchange reagents with other kits, or components from different lots. Do not use reagents after their expiration date. This kit is designed to be used by personnel trained to follow correct molecular biology precautions.

WARRANTY AND RESPONSIBILITIES

Hyris Ltd guarantees the buyer exclusively concerning the quality of reagents and of the components used to produce the Kits. Any product not fulfilling the specifications included in the product sheet will be replaced. This warranty limits our responsibility to the replacement of the product. No other warranties of only kind, express or implied, including, without limitation, implicit warranties of commercialisation ability or adequacy for a given purpose, are provided by Hyris Ltd. Hyris Ltd is not responsible and cannot anyway be considered exponsible and cannot anyway be considered utilization of the Kits by the user. The user consciously and under his/her own responsibilities decides for the utilization of the Kits and uses it the way he/she considers most suitable in order to reach his/her coals and of the control of the control of the kits by the war. The before a consideration of the control of the kits of the way he/she considers most suitable in order to reach his/her coals and of objectives. Hyris Ltd will not be held responsible for any direct, indirect, consequential or incidental damage resulting of the uses my product. Some of the applications which may be performed with this product may be covered by applicable patents in certain countries. The purchase of this product does not include or provide a license to perform patented applications. Users may be required to obtain a license depending on the country and/or application. Hyris Ltd does not encourage the unilicensed use of patented applications. The Kits may require the use of Toq Polymerase enzyme, DNA binding components and fluorochromes/quencher, often registered as trademark by companies. TaqMana* is a trademark by companies. TaqMana* is a registered trademark of Molecular Probes, in the control market and ROX** are a trademark of the control market and ROX** are a trademark of the control market and ROX** are a trademark of the control market and ROX** are a trademark of the control market and ROX** are a trademark of the control market

enzyme, DNA binding components and fluorochromes/quencher, often registered as trademark by companies. TagMane* is a trademark of Roche Molecular Systems, Inc. FAM**, HEX** and ROX** are a trademark of Interno Fisher Scientific or its subsidiaries. SYBR is a registered trademark of Molecular Probes, Inc. (Thermo Fisher Scientific). MGB probes are a trademark of Elitech group. The Kits have been internally tested by our quality control. Are responsibility is walved if the warranty of quality control does not refer to the specific Kits. The user is personally responsible for data that he/she will bottoin and/or he/she will supply to third parties using these kits. Once the sealed package is opened the user accepts all the conditions without fail; if the package is still sealed the kit can be returned and the user can be refunded. Kits components are intended, developed, designed, and sold for Research Purpose Only. Product claims are subject to change. Therefore, please refer to our website (www.hyris.net) for the most up-to-date information on Hyris Ltd products.

Possible causes	Corrective actions
	If the problem persists, contact us at
	support@hyris.net.

Document revision Jun 27th, 2019.